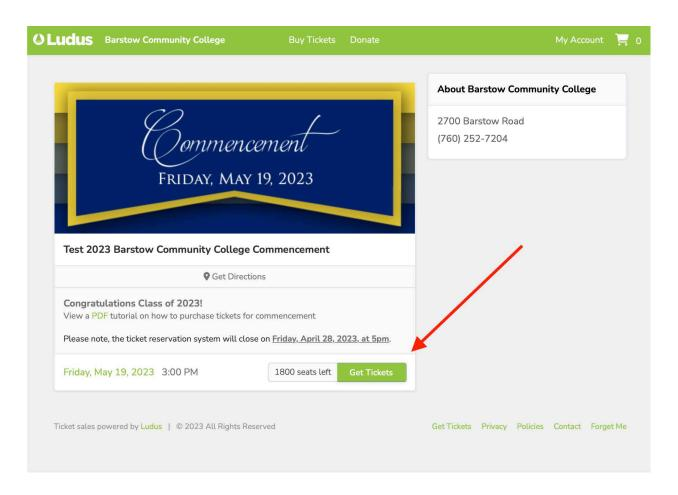
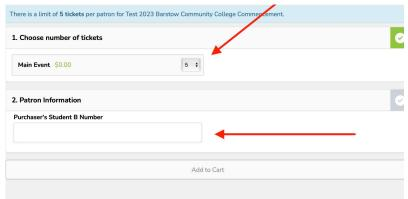
## **How to reserve your 2023 Commencement Tickets**

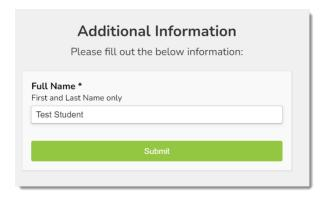
Click on the link that was sent to you student Email. You will see the following page.
Click on Get Tickets



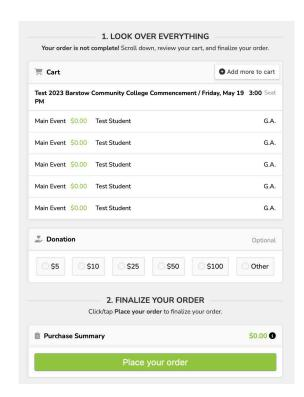
2. On **field #1**, enter the number of tickets you would like to reserve (Note\* **The maximum number of tickets available per student is 5 at this time**). On **field #2**, enter your student B Number (ex. B12345678)



- 3. You will see a message that says you are verified, then click on **Add to Cart**.
  - Verified: Test Student
- 4. Enter your name



5. Make sure that number of tickets you selected are shown and place your order



6. Your order has been confirmed. The tickets are **FREE of Charge**, please disregard the bank statement message below. On this screen select how you would like to receive your tickets.

If you choose to send digital, the tickets will be sent to your student email.

Please bring either digital version (ex. Phone) or printed version of the tickets to the commencement ceremony that show the QR code for the tickets.

